

## Minneapolis Office

5250 West 73rd Street Edina, MN 55439 Tel: (952) 835-1700 Fax: (952) 835-1701

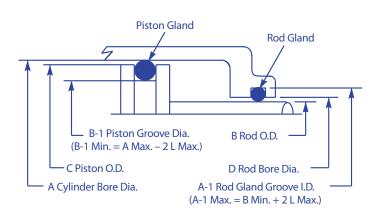
## Chicago Office

6380 West Howard Street Niles, IL 60714 Tel: (847) 675-1444 Fax: (847) 675-8889

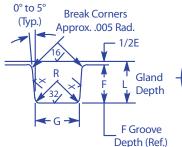
## Shanghai Office

Room 203, Luneng Building, 18 Taigu Road Waigaoqiao Free Trade Zone Shanghai, PRC 200131





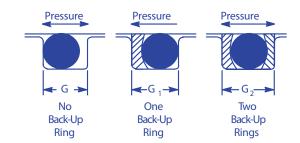
## **Gland Detail**



Surface Finish X: 32 Without Back-Up Ring 63 With Back-Up Ring

Finishes are RMS values

W - .005 Typ. W .003 Typ. Section W-W



O-Ring 2-Size AS568A-	W Cross Section		ι	Squeeze		E(a)	G-GrooveWidth			R	Max.
	Nominal	Actual	Gland Depth	Actual	%	Diametral Clearance	No Back-Up Ring(G)	One Back-Up Ring(G <sub>1</sub> )	Two Back-Up Rings(G <sub>2</sub> )	Groove Radius	Eccentricity (b)
006 through 012	1/16	.070 ± .003	.055 to .057	.010 to .018	15 to 25	.002 to .005	.093 to .098	.138 to .143	.205 to .210	.005 to .015	.002
104 through 116	3/32	.103 ± .003 116	.088 to .090	.010 to .018	10 to 17	.002 to .005	.140 to .145	.171 to .176	.238 to .243	.005 to .015	.002
201 through 222	1/8	.139 ± .004	.121 to .123	.012 to .022	9 to 16	.003 to .006	.187 to .192	.208 to .213	.275 to .280	.010 to .025	.003
309 through 349	3/16	.210 ± .005	.185 to .188	.017 to .030	8 to 14	.003 to .006	.281 to .286	.311 to .316	.410 to .415	.020 to .035	.004
425 through 460	1/4	.275 ± .006	.237 to .240	.029 to .044	11 to 16	.004 to .007	.375 to .380	.408 to .413	.538 to .543	.020 to .035	.005

- (a) Clearance (extrusion gap) must be held to a minimum consistent with design requirements for temperature range variation.
- (b) Total indicator reading between groove and adjacent bearing surface.